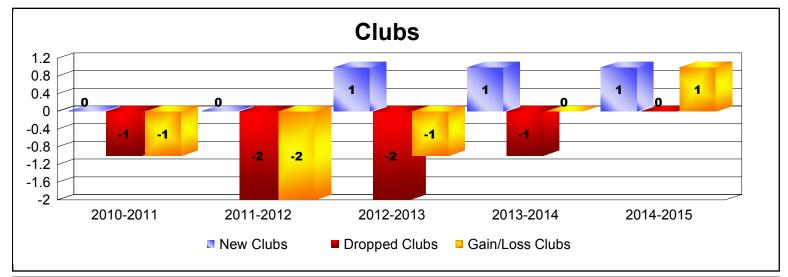
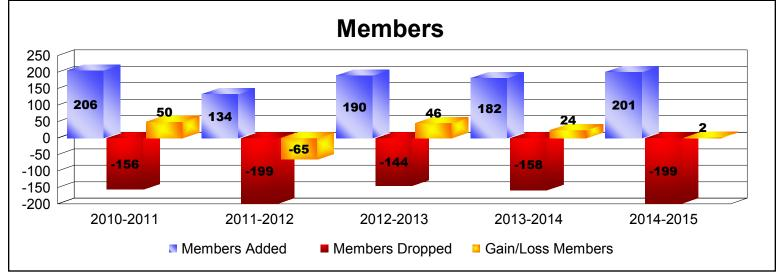
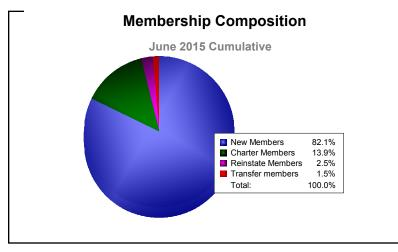
District LD 3

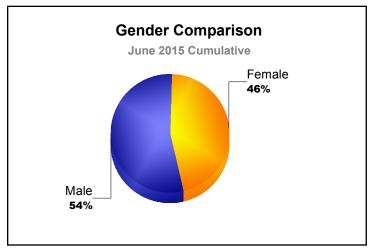
As of June 2015 Cumulative

Year	New Clubs	Dropped Clubs	Gain/ Loss Clubs	New Members	Charter Members	Reinstate Members	Transfer Members	Total Member Added	Total Members Dropped	Gain/ Loss Members
2010-2011	0	-1	-1	192	0	9	5	206	-156	50
2011-2012	0	-2	-2	121	0	7	6	134	-199	-65
2012-2013	1	-2	-1	152	32	3	3	190	-144	46
2013-2014	1	-1	0	153	22	5	2	182	-158	24
2014-2015	1	0	1	165	28	5	3	201	-199	2
Average	1	-1	-1	157	16	6	4	183	-171	11









MBR0065 Page 1 of 1 7/23/2015 9:08:23AM